

LT2BC048180-B-CO | DATASHEET

High uniformity continuous LED backlight, 48 x 180 mm illumination area, blue, with collimation film in both directions





SPECIFICATIONS

Lighting specifications

| | 1x5 |
|---------------------|------------------------|
| (mm) | 48 |
| (mm) | 180 |
| | 240 |
| | blue, 470 nm |
| (nm) | 25 |
| (klux) | 6 |
| (W/m ²) | - |
| | yes |
| | yes |
| | (mm) (nm) (klux) |

Electrical specifications

| Supply voltage | (V) | 24 |
|--------------------------------|------|---------|
| Current ² | (mA) | 540 |
| Power consumption ² | (W) | 13.0 |
| Typical pulse voltage | (V) | 35.4 |
| Max pulse current ³ | (mA) | 1200 |
| Peak power consumption | (W) | 42.5 |
| Max duty cycle | (%) | 1.5 |
| Max pulse duration | (ms) | 1 |
| Connector | | M8 |
| Included cable | | CBLT003 |

KEY ADVANTAGES

Excellent uniformity

Test report with measured uniformity

Ultra high-power light output and strobe mode operation For inspection and measurement of fast moving objects and an extended LED lifetime

Suitable for frequent cleaning Thanks to the optical grade and scratch resistant protective cover

Wide selection and modular design Size options range from 48 x 36 to 288 x 216 mm available in red, white, green, blue and infrared

Compact design with reduced thickness (26 mm)

Special continuous alignment mode

Optional integrated collimation film

The LT2BC series offers high power LED backlights designed to provide exceptional illumination performances and excellent uniformity.

Mechanical specifications

| Length | (mm) | 60.0 |
|-----------------|------|---------------------|
| Width | (mm) | 200.0 |
| Height | (mm) | 26.0 |
| Mass | (g) | 1063 |
| Clamping system | 4> | x M6 threaded holes |

Environment

| Operating temperature | (°C) | 0-40 |
|-----------------------------|------|----------------------|
| Storage temperature | (°C) | 0-50 |
| Operating relative humidity | (%) | 20-85 non condensing |
| IP rating | | IP40 |
| Installation | | Indoor use only |

Eye safety

| Risk group (CEI EN 62471:2010) | Risk group 1 |
|--------------------------------|--------------|
|--------------------------------|--------------|

¹ Minimum value, at max driving current, on emitting surface. Where n.a. is reported data is available upon request.

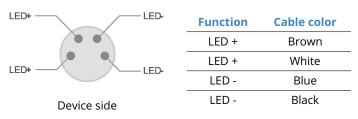
² Tolerance $\pm 10\%$

³ At 25°C. At max pulse width (1 ms), max pulse frequency = 15 Hz.

All product specifications and data are subject to change without notice to improve reliability, functionality, design or other. Photos and pictures are for illustration purposes only. Data are reported by design, actual lens performance may vary due to manufacturing tolerances.



CONNECTOR PINOUT

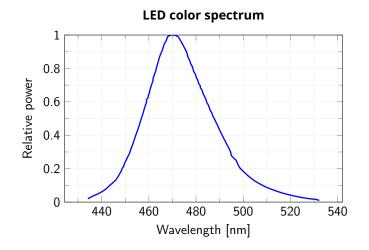


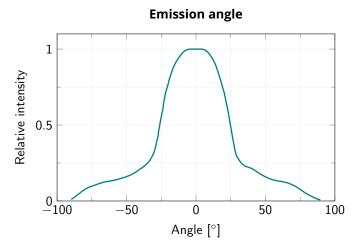
COMPATIBLE PRODUCTS

Full list of compatible products available here.



A wide selection of innovative machine vision components.





All product specifications and data are subject to change without notice to improve reliability, functionality, design or other. Photos and pictures are for illustration purposes only. Data are reported by design, actual lens performance may vary due to manufacturing tolerances.